

NLCAHR

December 5, 2018

Suzanne Brake, PhD Seniors' Advocate

Seniors' Advocate Act

December 14, 2016 – Act was passed in the House of Assembly

July 5, 2017 – Act and Regulations were proclaimed and came into effect

November 7, 2017 – Seniors' Advocate appointed

Role

(a) identify, review and analyze systemic issues related to seniors;

(b) work collaboratively with seniors' organizations, service providers and others to identify and address systemic issues related to seniors; and

(c) make recommendations to government and government agencies respecting changes to improve seniors' services.

Powers and Duties

- (a) receive and review matters related to seniors;
- (b) initiate and participate in reviews related to seniors;
- (c) conduct research related to seniors, including interviews and surveys;
- (d) consult with seniors, service providers and the public;
- (e) request information, other than personal health information;
- (f) make recommendations to government, government agencies, service providers and community groups respecting legislation, policies, programs and services impacting seniors; and
- (g) inform the public about the Office of the Seniors' Advocate and promote awareness of systemic issues related to seniors.

Definitions

"Senior" means an individual who is

- (i) 65 years of age or older, or
- (ii) less than 65 years of age and receives seniors' services;

"Systemic" means issues and concerns that impact a large number of seniors.

Demographics



NL POPULATION (50+)

(Source: Stats Canada NL Statistics Agency, Dept. of Finance, November 2017, Population Projections by Age)

Today	10 YEARS	25 YEARS
233,521	250,057	252,835
(44.4%)	(48.5%)	(49.4%)

NL POPULATION (65+)

(Source: Stats Canada NL Statistics Agency, Dept. of Finance, November 2017, Population Projections by Age)

Today	10 YEARS	25 YEARS
108,182	138,886	148,874
(20.6%)	(26.9%)	(29.1%)

INCOME

Number of Families and Median after-tax income Table: 11-10-0190-01 (formerly CANSIM 206-0011)


	Number (age 65 +)	Median Income
Couples	15,000 (30,000 individuals)	\$41,200
Singles	11,000	\$24,000

HOUSING NLHC Data: 2017-18

NL has the highest rate of homeownership for aged 65+ at 83.4% (Canada: 74.6%)

	Provincial Home Repair Program	Home Modification Program
Aged 65+	1617 (71%)	250 (70%)
Aged 50+	2141 (94%)	334 (93%)

Outreach and Engagement



Public Awareness

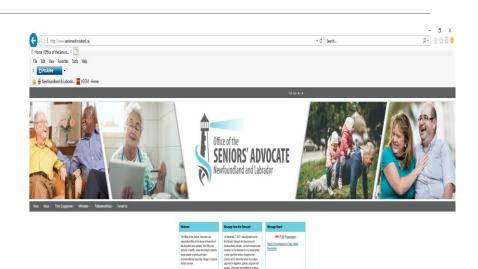















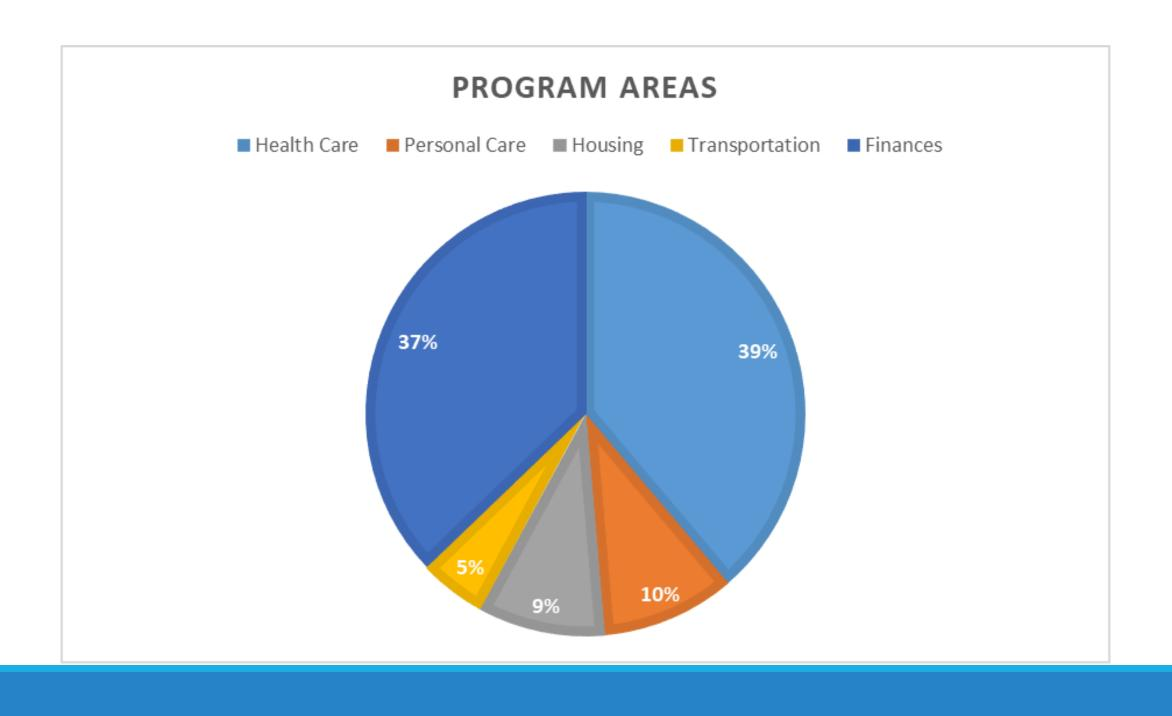


Tracking and Trending



Reviews





The Bigger Picture

- Ageism

Generational Angst

- Crisis versus Management

Kindness Quotient

CONTACT INFORMATION

P.O. Box 13033

2 Canada Drive, St. John's, NL A1B 3B8

Phone 709-729-6603

Fax 709-729-6320

Toll free 1-833-729-6603

seniorsadvocate@seniorsadvocatenl.ca

www.seniorsadvocatenl.ca

