## **LEVEL 1 - EMERGENCY EVACUATION & LOCATION PLAN**



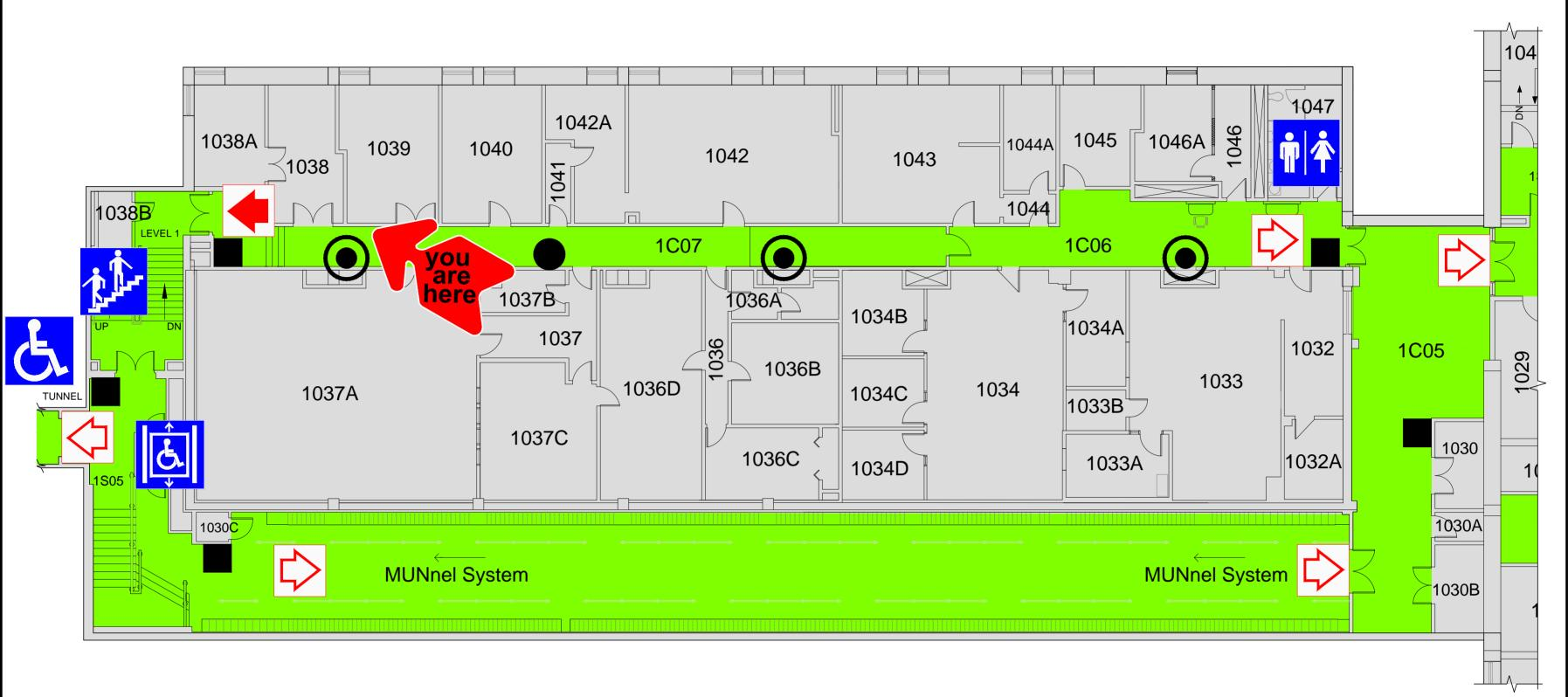
5. Call Campus Enforcement and Patrol at 864-4100

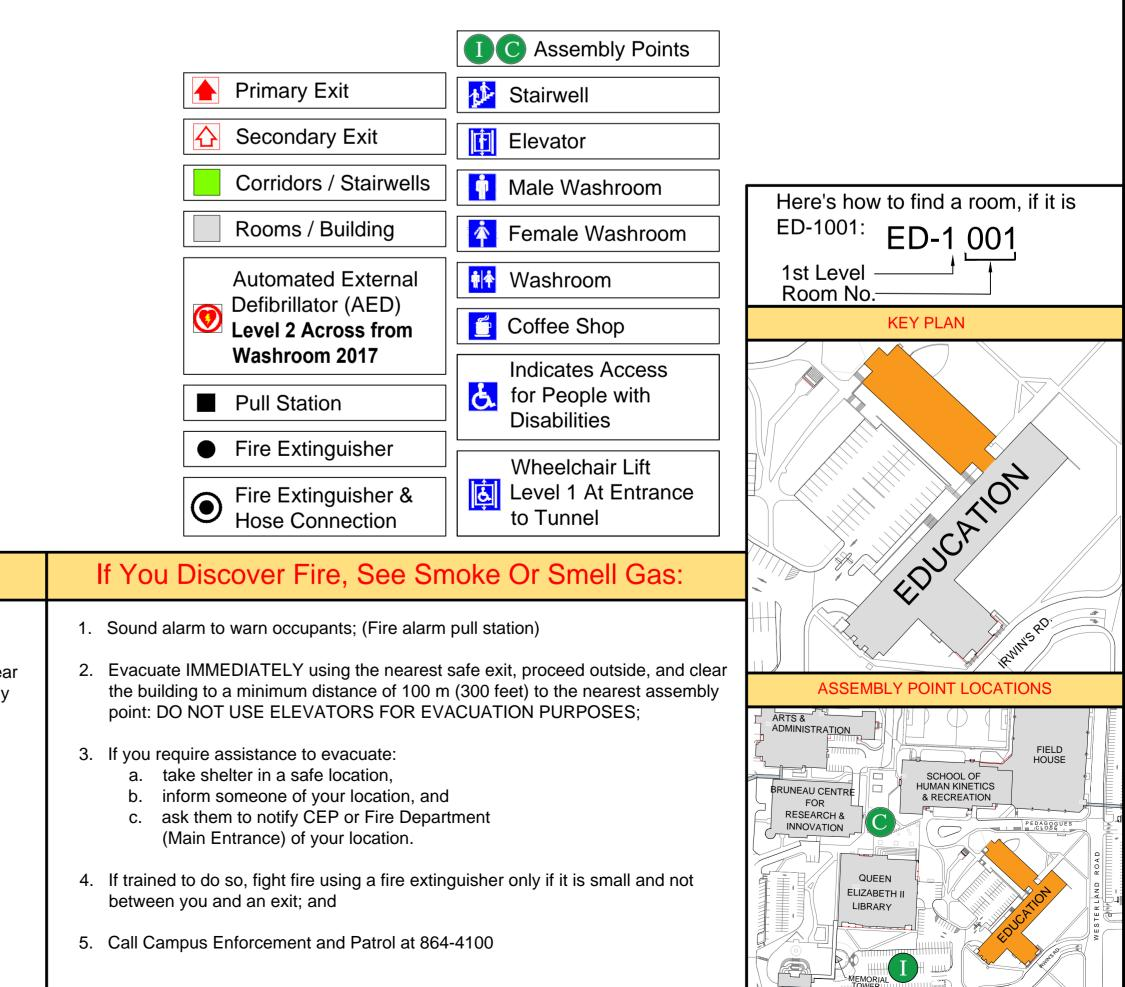
PRINCE PHILIP DRIVE

#### 6. Comply with Fire Department orders; and

7. Return to the building only when CEP has authorized you to do so.

## **LEVEL 1 - EMERGENCY EVACUATION & LOCATION PLAN**



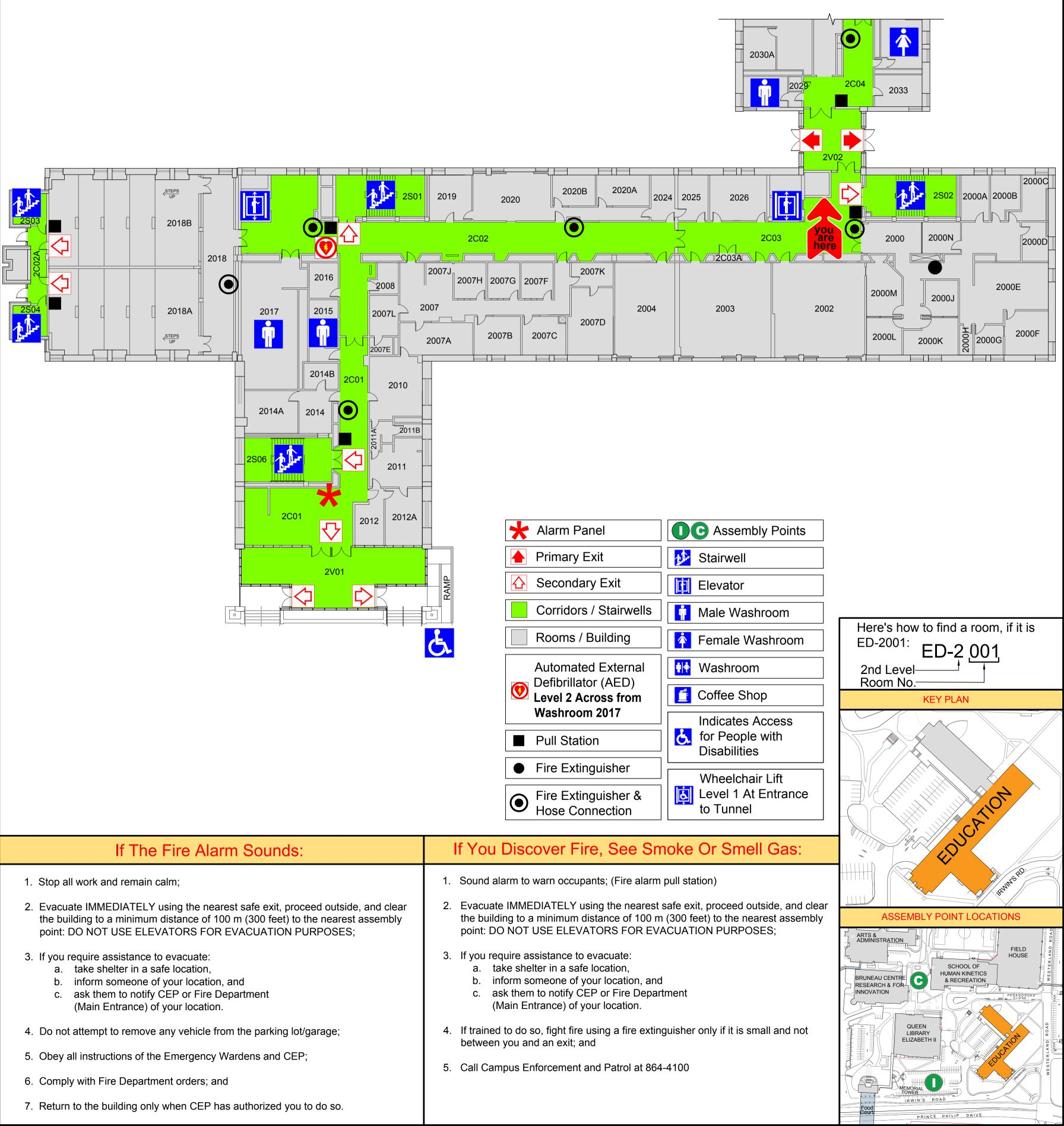


PRINCE PHILIP DRIVE

#### If The Fire Alarm Sounds:

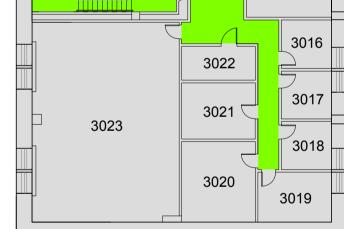
- 1. Stop all work and remain calm;
- 2. Evacuate IMMEDIATELY using the nearest safe exit, proceed outside, and clear the building to a minimum distance of 100 m (300 feet) to the nearest assembly point: DO NOT USE ELEVATORS FOR EVACUATION PURPOSES;
- 3. If you require assistance to evacuate:
  - a. take shelter in a safe location,
  - b. inform someone of your location, and
  - c. ask them to notify CEP or Fire Department (Main Entrance) of your location.
- 4. Do not attempt to remove any vehicle from the parking lot/garage;
- 5. Obey all instructions of the Emergency Wardens and CEP;
- 6. Comply with Fire Department orders; and
- 7. Return to the building only when CEP has authorized you to do so.

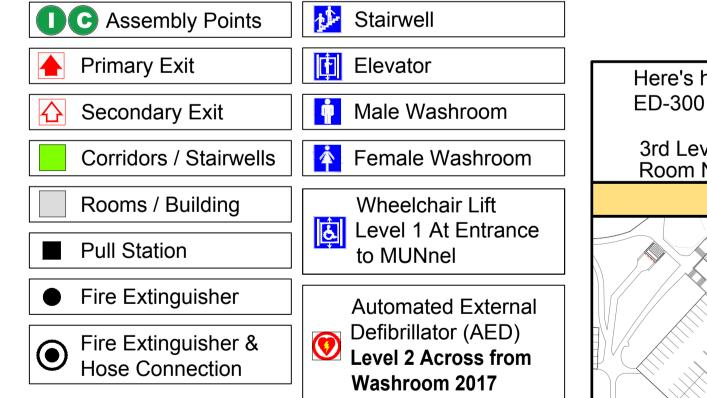
### **LEVEL 2 - EMERGENCY EVACUATION & LOCATION PLAN**



### **LEVEL 3 - EMERGENCY EVACUATION & LOCATION PLAN**



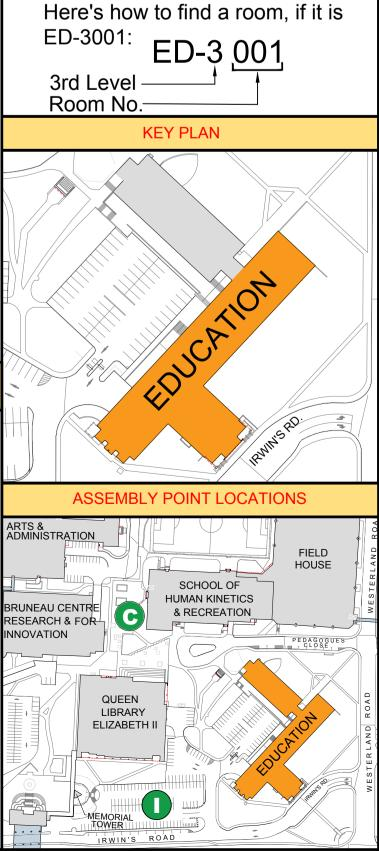




#### If The Fire Alarm Sounds:


- 1. Stop all work and remain calm;
- 2. Evacuate IMMEDIATELY using the nearest safe exit, proceed outside, and clear the building to a minimum distance of 100 m (300 feet) to the nearest assembly point: DO NOT USE ELEVATORS FOR EVACUATION PURPOSES;
- 3. If you require assistance to evacuate:
  - a. take shelter in a safe location,
  - b. inform someone of your location, and
  - c. ask them to notify CEP or Fire Department (Main Entrance) of your location.
- 4. Do not attempt to remove any vehicle from the parking lot/garage;
- 5. Obey all instructions of the Emergency Wardens and CEP;
- 6. Comply with Fire Department orders; and
- 7. Return to the building only when CEP has authorized you to do so.


- 1. Sound alarm to warn occupants; (Fire alarm pull station)
- 2. Evacuate IMMEDIATELY using the nearest safe exit, proceed outside, and clear the building to a minimum distance of 100 m (300 feet) to the nearest assembly point: DO NOT USE ELEVATORS FOR EVACUATION PURPOSES;
- 3. If you require assistance to evacuate:
  - a. take shelter in a safe location,
  - b. inform someone of your location, and
  - c. ask them to notify CEP or Fire Department (Main Entrance) of your location.
- 4. If trained to do so, fight fire using a fire extinguisher only if it is small and not between you and an exit; and
- 5. Call Campus Enforcement and Patrol at 864-4100



### **LEVEL 3 - EMERGENCY EVACUATION & LOCATION PLAN**








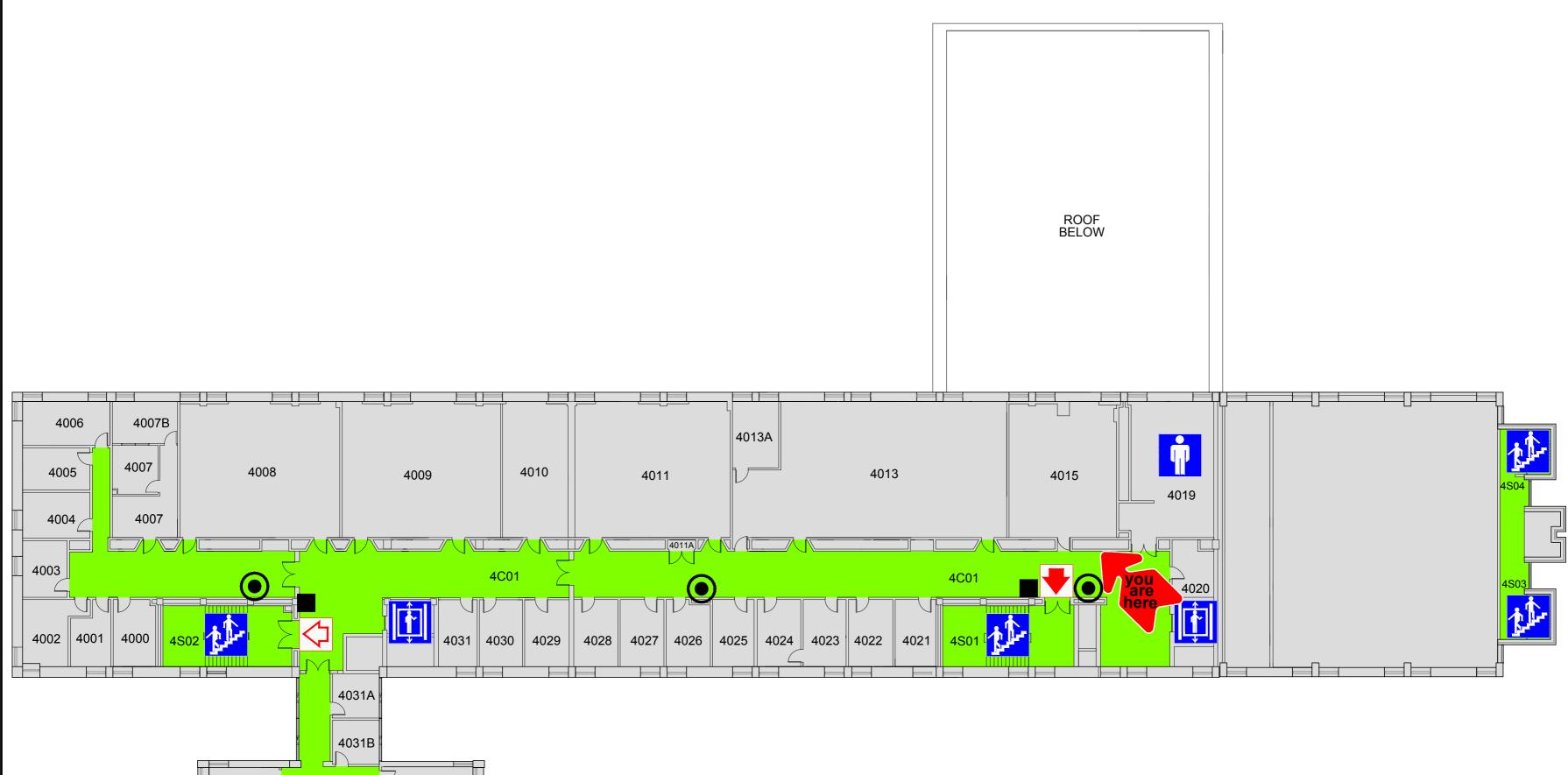
#### If The Fire Alarm Sounds:

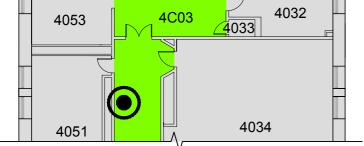
- 1. Stop all work and remain calm;
- 2. Evacuate IMMEDIATELY using the nearest safe exit, proceed outside, and clear the building to a minimum distance of 100 m (300 feet) to the nearest assembly point: DO NOT USE ELEVATORS FOR EVACUATION PURPOSES;
- 3. If you require assistance to evacuate:
  - a. take shelter in a safe location,
  - b. inform someone of your location, and
  - c. ask them to notify CEP or Fire Department (Main Entrance) of your location.
- 4. Do not attempt to remove any vehicle from the parking lot/garage;
- 5. Obey all instructions of the Emergency Wardens and CEP;
- 6. Comply with Fire Department orders; and
- 7. Return to the building only when CEP has authorized you to do so.

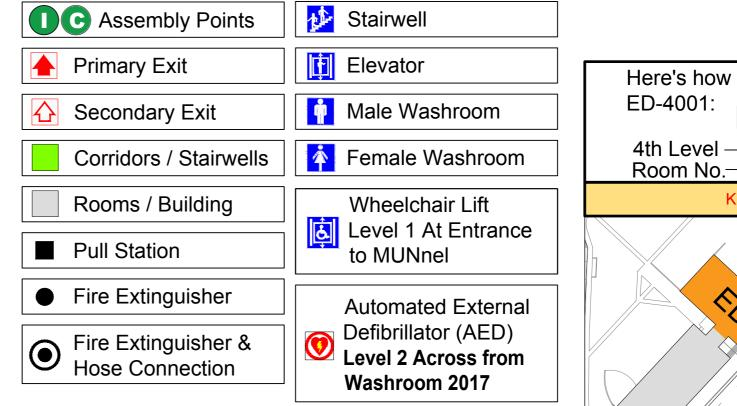
- 1. Sound alarm to warn occupants; (Fire alarm pull station)
- 2. Evacuate IMMEDIATELY using the nearest safe exit, proceed outside, and clear the building to a minimum distance of 100 m (300 feet) to the nearest assembly point: DO NOT USE ELEVATORS FOR EVACUATION PURPOSES;
- 3. If you require assistance to evacuate:
  - a. take shelter in a safe location,
  - b. inform someone of your location, and
  - c. ask them to notify CEP or Fire Department (Main Entrance) of your location.
- 4. If trained to do so, fight fire using a fire extinguisher only if it is small and not between you and an exit; and
- 5. Call Campus Enforcement and Patrol at 864-4100



### **LEVEL 4 - EMERGENCY EVACUATION & LOCATION PLAN**



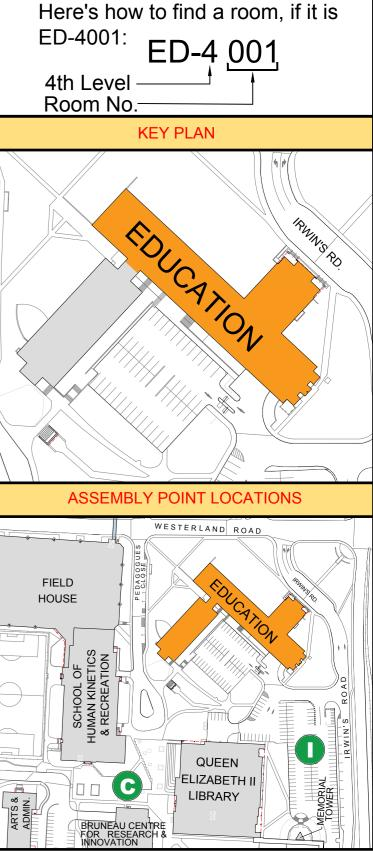




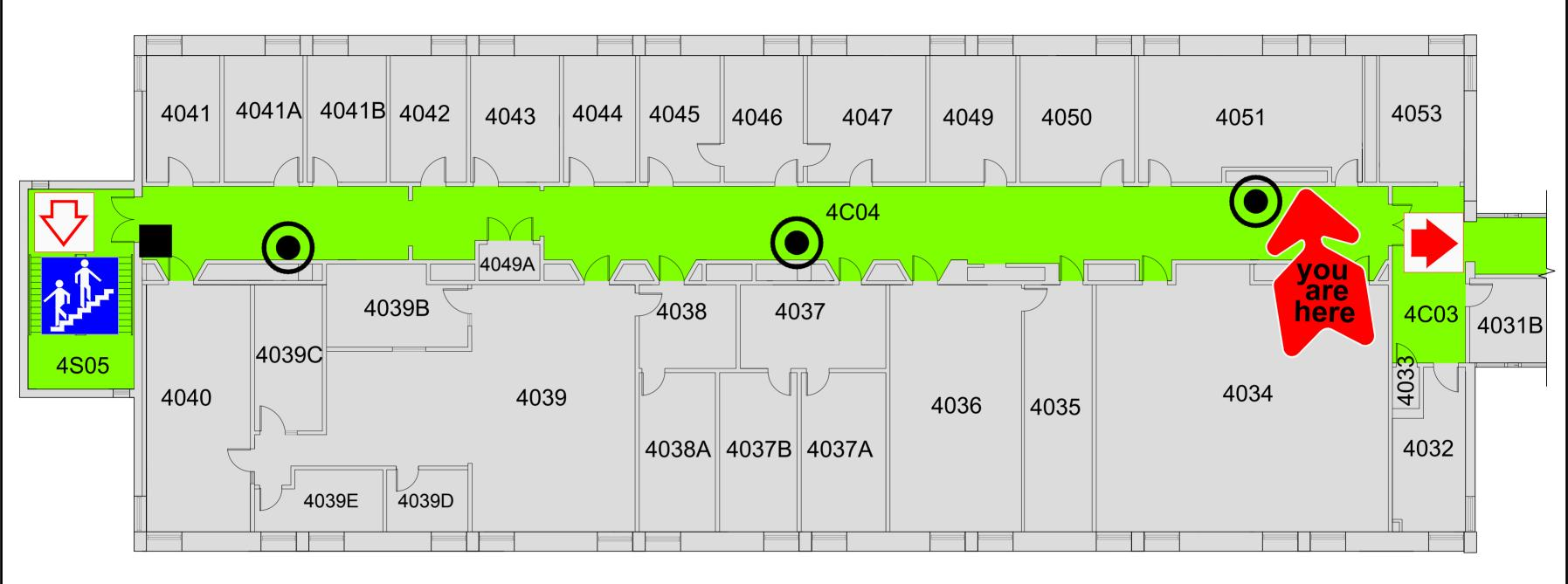
#### If The Fire Alarm Sounds:

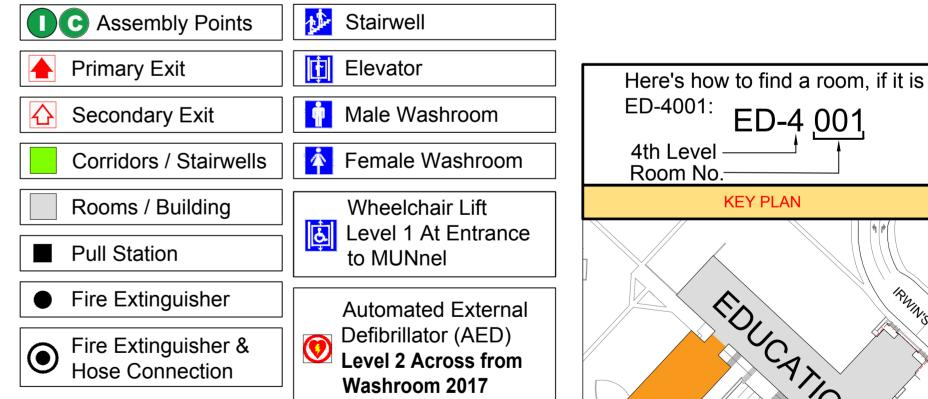
- 1. Stop all work and remain calm;
- 2. Evacuate IMMEDIATELY using the nearest safe exit, proceed outside, and clear the building to a minimum distance of 100 m (300 feet) to the nearest assembly point: DO NOT USE ELEVATORS FOR EVACUATION PURPOSES;
- 3. If you require assistance to evacuate:
  - a. take shelter in a safe location,
  - b. inform someone of your location, and
  - c. ask them to notify CEP or Fire Department (Main Entrance) of your location.
- 4. Do not attempt to remove any vehicle from the parking lot/garage;
- 5. Obey all instructions of the Emergency Wardens and CEP;
- 6. Comply with Fire Department orders; and
- 7. Return to the building only when CEP has authorized you to do so.

- 1. Sound alarm to warn occupants; (Fire alarm pull station)
- 2. Evacuate IMMEDIATELY using the nearest safe exit, proceed outside, and clear the building to a minimum distance of 100 m (300 feet) to the nearest assembly point: DO NOT USE ELEVATORS FOR EVACUATION PURPOSES;
- 3. If you require assistance to evacuate:
  - a. take shelter in a safe location,
  - b. inform someone of your location, and
  - c. ask them to notify CEP or Fire Department (Main Entrance) of your location.
- 4. If trained to do so, fight fire using a fire extinguisher only if it is small and not between you and an exit; and
- 5. Call Campus Enforcement and Patrol at 864-4100



## **LEVEL 4 - EMERGENCY EVACUATION & LOCATION PLAN**

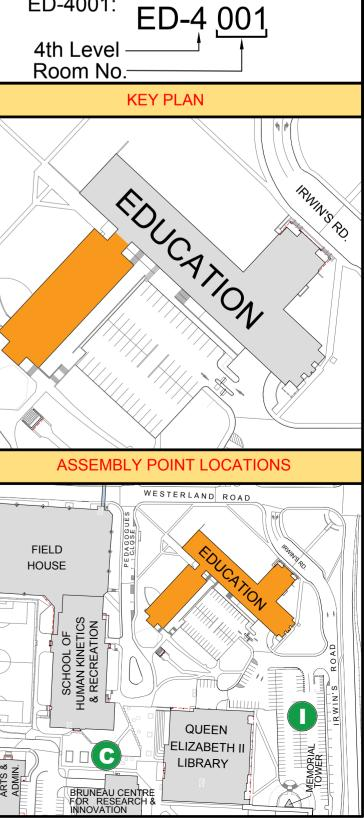




#### If The Fire Alarm Sounds:

- 1. Stop all work and remain calm;
- 2. Evacuate IMMEDIATELY using the nearest safe exit, proceed outside, and clear the building to a minimum distance of 100 m (300 feet) to the nearest assembly point: DO NOT USE ELEVATORS FOR EVACUATION PURPOSES;
- 3. If you require assistance to evacuate:
  - a. take shelter in a safe location,
  - b. inform someone of your location, and
  - c. ask them to notify CEP or Fire Department (Main Entrance) of your location.
- 4. Do not attempt to remove any vehicle from the parking lot/garage;
- 5. Obey all instructions of the Emergency Wardens and CEP;
- 6. Comply with Fire Department orders; and
- 7. Return to the building only when CEP has authorized you to do so.

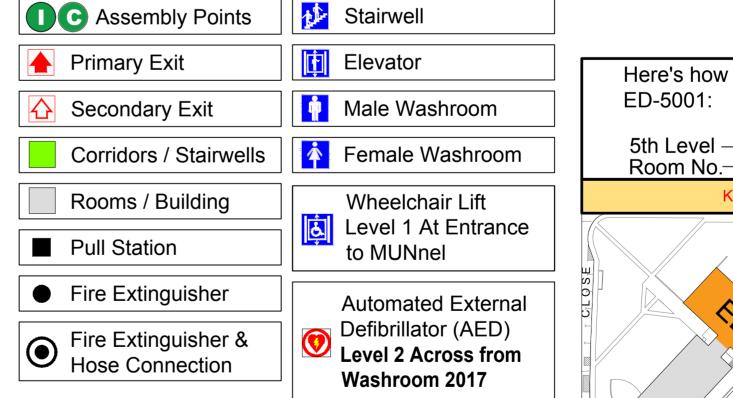
- 1. Sound alarm to warn occupants; (Fire alarm pull station)
- 2. Evacuate IMMEDIATELY using the nearest safe exit, proceed outside, and clear the building to a minimum distance of 100 m (300 feet) to the nearest assembly point: DO NOT USE ELEVATORS FOR EVACUATION PURPOSES;
- 3. If you require assistance to evacuate:
  - a. take shelter in a safe location,
  - b. inform someone of your location, and
  - c. ask them to notify CEP or Fire Department (Main Entrance) of your location.
- 4. If trained to do so, fight fire using a fire extinguisher only if it is small and not between you and an exit; and
- 5. Call Campus Enforcement and Patrol at 864-4100



### **LEVEL 5 - EMERGENCY EVACUATION & LOCATION PLAN**







#### If The Fire Alarm Sounds:

- 1. Stop all work and remain calm;
- 2. Evacuate IMMEDIATELY using the nearest safe exit, proceed outside, and clear the building to a minimum distance of 100 m (300 feet) to the nearest assembly point: DO NOT USE ELEVATORS FOR EVACUATION PURPOSES;
- 3. If you require assistance to evacuate:
  - a. take shelter in a safe location,
  - b. inform someone of your location, and
  - c. ask them to notify CEP or Fire Department (Main Entrance) of your location.
- 4. Do not attempt to remove any vehicle from the parking lot/garage;
- 5. Obey all instructions of the Emergency Wardens and CEP;
- 6. Comply with Fire Department orders; and
- 7. Return to the building only when CEP has authorized you to do so.

- 1. Sound alarm to warn occupants; (Fire alarm pull station)
- 2. Evacuate IMMEDIATELY using the nearest safe exit, proceed outside, and clear the building to a minimum distance of 100 m (300 feet) to the nearest assembly point: DO NOT USE ELEVATORS FOR EVACUATION PURPOSES;
- 3. If you require assistance to evacuate:
  - a. take shelter in a safe location,
  - b. inform someone of your location, and
  - c. ask them to notify CEP or Fire Department (Main Entrance) of your location.
- 4. If trained to do so, fight fire using a fire extinguisher only if it is small and not between you and an exit; and
- 5. Call Campus Enforcement and Patrol at 864-4100

