

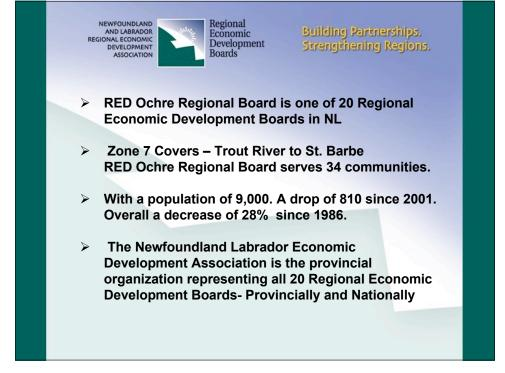
Building Partnerships. Strengthening Regions

Memorial University

Community Session Nordic Economic Development Corporation and RED Ochre Regional Board Inc.


Plum Point Motel Plum Point, NL May 3, 2007
























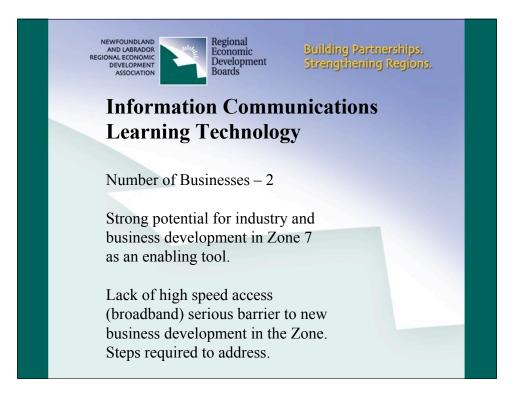
















Building Partnership Strengthening Regi

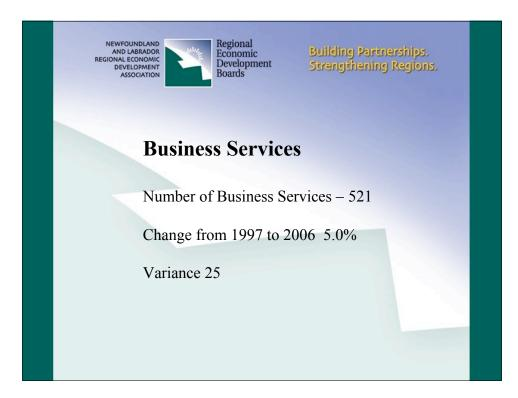
Business Community Profiles

Number of businesses – 390 Number of Communities – 34 Population 9,000 Length of Zone 4.5 hours long No main community/service centre South of Plum Point – Services found in Deer Lake Corner Brook. Plum Point and area north – Services found in St. Anthony. Ferry services to Labrador – St. Barbe

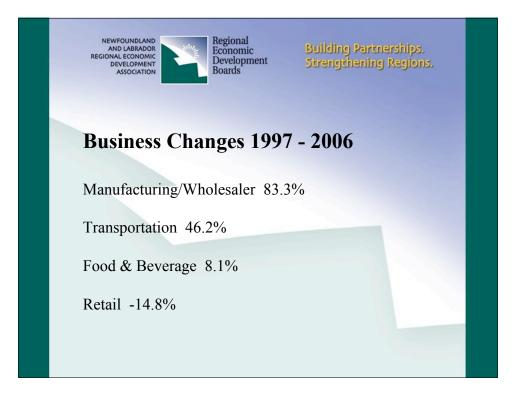
Regional Economic Development Boards








| NEWFOUNDLAND AND LABRADOR REGIONAL ECONOMIC DEVELOPMENT ASSOCIATION | Building Partnerships. nt Strengthening Regions. |
|---|---|
| Industry Sectors (C 1997 – 2006 Forestry -63.2% Fishery -55.6% Tourism 37.8% Total Value of all industry | |









| NEWFOUNDLAND AND LABRADOR REGIONAL ECONOMIC DEVELOPMENT ASSOCIATION | Regional Economic Developmen Boards | Building Partnerships. n Strengthening Regions. |
|---|--|--|
| Economic Zone 7 | | |
| Population Changes | | |
| | | |
| 1986 | - | 12,392 |
| 1991 | - | 11,949 |
| 1996 | _ | 11,155 |
| 2001 | - | 9,810 |
| 2006 | - | 9,000 |
| % change 1986 – 2001: -20.84% % change 1986 – 2006: -28.00% | | |

