## REMOTE STUDENT **EXPERIENCE SURVEY RESULTS**

Memorial University students completed a survey regarding their experience with remote instruction in the Fall 2020 semester. Of the students registered, approximately 19% (n=3,582) completed the survey.

## **EXPERIENCES**

**Asynchronous** 

**Preference of Teaching Approaches** 

49%

42%

**Synchronous** 

9%

**No Preference** 

#### Tools used to Connect with Instructor Outside Class Time



**Email or Course Mail** 86%



Video Tool 30%



Did not Connect 12%



**Another Brightspace Tool** 8%



Other 3%

#### Avg. Time Spent on Each Course (weekly)



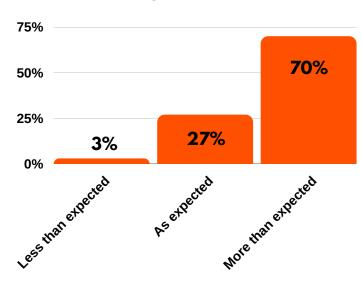
18% < 4 hrs

34% 4-8 hrs

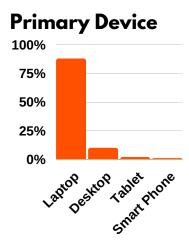
26% 8-12 hrs

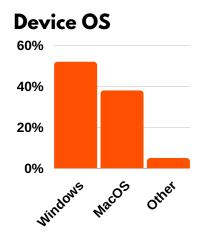
22% 12+ hrs

#### Workload vs. Expectations



### **DEVICES**



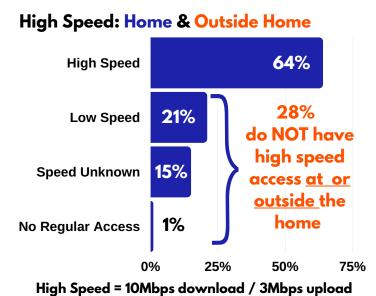


Primary device was purchased in the last 3 years





## **INTERNET ACCESS**



**Unlimited Data** 13% No **58%** Yes 29% Unsure 0% 20% 40% 60%

# **LOCATION**

#### Where Students Plan to Study for Winter

