These questions need to be completed before entering the lab. Please show all workings.

Marker's Initials

Prelab 1

Sketch electric field lines and equipotential lines for the positive and negative point charges shown below. Treat these as separate point charges (not interacting).






Prelab 2

Sketch the electric field based on the configuration of the electric potential illustrated by the dashed lines below.




STAPLE YOUR PRE-LAB TO THIS PAGE

Physics 1021	Laboratory #5	Electric Field and Electric Potential	22
Name and Stud	lent Number:		_
Partner:	_		_
Date:			_
QUESTION 1:			



Physics 1021 Laboratory #5 Electric Field and Electric Potential 24




QUESTION 4:

QUESTION 5:

a)

b)

QUESTION 6:



QUESTION 7: